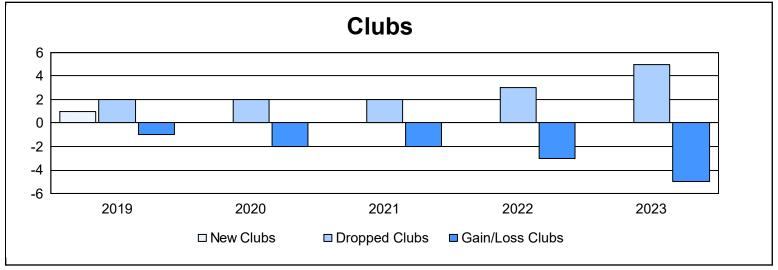
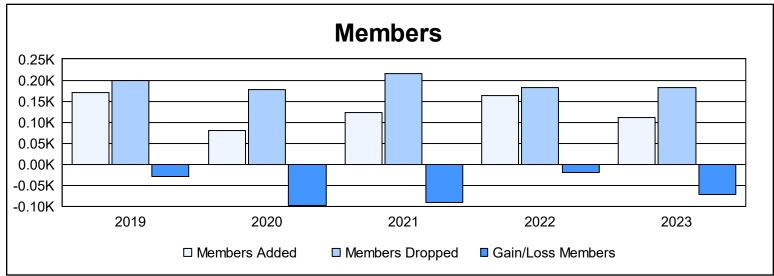
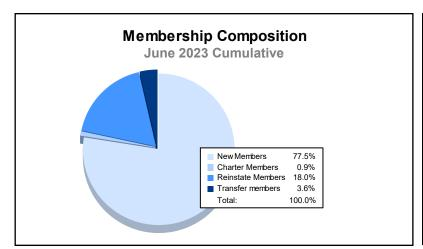
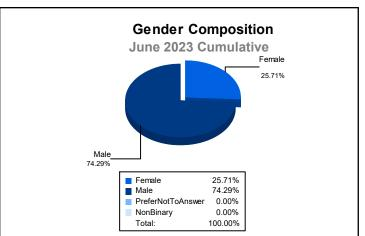
District 133 As of June 2023 Cumulative

Year	New Clubs	Dropped Clubs	Gain/ Loss Clubs	New Members	Charter Members	Reinstate Members	Transfer Members	Total Member Added	Total Members Dropped	Gain/ Loss Members
2018-2019	1	2	-1	143	23	2	2	170	198	-28
2019-2020	0	2	-2	74	0	4	1	79	177	-98
2020-2021	0	2	-2	114	0	8	2	124	215	-91
2021-2022	0	3	-3	151	2	6	4	163	183	-20
2022-2023	0	5	-5	86	1	20	4	111	182	-71
Average	0	3	-3	114	5	8	3	129	191	-62









MBR0065 Page 2 of 2 5/10/2024 0:28:18PM